

# **SCA 63 T4 (A5:6)**

## **GENERAL DATA**



### SHORT CASED AXIAL DIRECT DRIVE FAN WITH CAST ALUMINUM IMPELLER

#### MANUFACTURING FEATURES:

- Plate axial fan with circular reinforced frame.
- Modular motor-impeller assembly.
- Cast aluminum impeller with variable pitch angle.
- Polyester powder finishing coat.
- Standard asynchronous squirrel-cage motor with IP-55 protection and Class F insulation. Manufactured with standard voltages: 230V 50Hz in single phase motors and 230/400V 50Hz in three phase motors up to 4kW and 400/690V 50Hz for higher powers.

### APPLICATIONS:

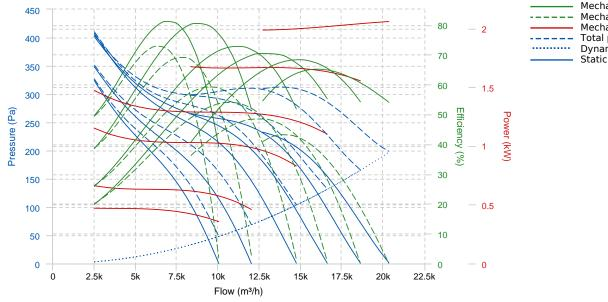
Designed for wall or duct installation, they are suitable for:

- · Air renewal in buildings and industries.
- Smoke exhaust (maximum 50-60°C).
- Maximum working temperature: 50°C single phase, 60°C three phase.

#### **UNDER REQUEST:**

- Supply impeller (air direction from impeller to motor), 100% reversible impeller.
- 60Hz fans and special voltages.
- Hot-dipped galvanized or stainless steel housing.
- Optional can be adapted an square plate to the frame, to transform it in an axial square frame version fan.

## **PERFORMANCE CURVE**



## **TECHNICAL DATA**

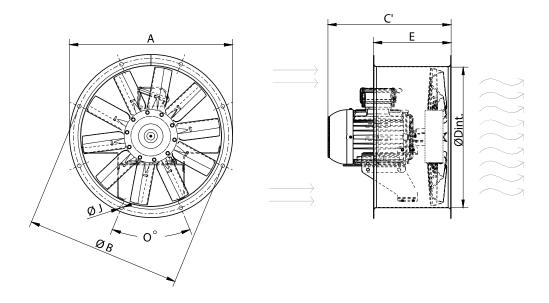
This report data could change without any previous advise

| Fan |   |                |   |           |            |
|-----|---|----------------|---|-----------|------------|
| RPM | - | Approx. weight | - | Max. Flow | 20350 m³/h |

v10.33.3 07/04/2025 11:57:28

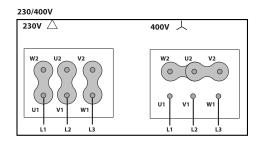


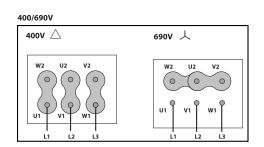
# DIMENSIONS



| Dimensions (mm) |     |                    |        |                    |     |                     |     |                     |     |  |  |  |  |
|-----------------|-----|--------------------|--------|--------------------|-----|---------------------|-----|---------------------|-----|--|--|--|--|
| C' (Mot.T.80)   | 359 | C' (Mot.T.<br>90L) | 398    | C' (Mot.T.<br>90S) | 393 | C' (Mot.T.<br>100L) | 450 | C' (Mot.T.<br>112M) | 471 |  |  |  |  |
| Е               | 250 | 0                  | 12X30º | ØA                 | 725 | ØB                  | 690 | ØD                  | 633 |  |  |  |  |
| ØJ              | 12  |                    |        |                    |     |                     |     |                     |     |  |  |  |  |

# WIRING DIAGRAM





# ACCESSORIES



PROTECTION GUARD FOR LONG CASE FANS RP 63



CASE FANS MOUNTING SUPPORT MFLCA 63

2





**CONNECTION FLANGE** AC 630



ANTI-VIBRATING FLANGE 400º/2H BA-400 63



CIRCULAR-CIRCULAR ANTI-VIBRATION FLANGE BAD 15



AXIAL ROOF FAN KIT - METALLIC KIT ARFM 63



AXIAL ROOF FAN KIT KIT ARF 63



SAFETY SWITCH INT (GENERIC)



FREQUENCY SPEED CONTROLLER SFC (GENERIC)



ANTI-VIBRATION SPRING BLOCK AVS (GENERIC)



CIRCULAR SILENCER SIL-C 630/630

v10.33.3